HA22M

DATA SHEET

Models

Mechanical Input, Single Acting (Spring Loaded) Servo Mechanical Input, Double Acting (Differential) Servo





Key features

Optimum transient & stead state response

Minimal overshoot

Shock resistant cast iron casing

Billet power piston & output shaft

Output shaft support bush (oil fed)

Wear preventative coating for extended service life

Application

- HA22M Hydraulic Amplifier provides the force to operate the control valve of steam turbines or fuel control linkages of large reciprocating engines
- The mechanically controlled HA22M Amplifier is a pilot operated linear servo actuator, which interfaces with the actuator/governor output shaft via a mechanical linkage.

Input

- Shaft: 0.500" diam. 36 serrations x 27mm (1.062") long
- Angle travel: 30 degrees available for maximum output, CCW to increase
- Actuator interface: Compatible with StG 16 to StG 40 range of all-electric actuators (linkage not supplied)
- Minimum torque required:
 - Supply pressure
 Minimum torque

 345 kPa (50 psi)
 1.36 Nm

 690 kPa (100 psi)
 2.03 Nm

 1725 kPa (250 psi)
 4.07 Nm

 3450 kPa (500 psi)
 8.14 Nm

Output

- Piston size: 184.2 mm (7.25") diameter.
- Maximum stroke: 76.2 mm +/- 0.76 mm (3.00" +/- 0.03")
- Rod size: 38.1 mm (1.5") diam. width 1.00" – 12 UNF thread
- Maximum stalling force (lbs.) in increase direction:

Single-Acting Servo

- 39.8P (F1 + KX)
 - P = supply pressure
 - F1 = spring preload
 - K = spring scale
 - X = amplifier stroke

Double-Acting Servo

- 24.5P
 - where P = supply pressure
- Maximum side load on output shaft: 170 kg (375 lbs.)

Control quality

- Time constant: Around 0.025 seconds
- Hysteresis: Within 0.25 %

Construction

- Cover: Cast aluminium
- Case: Cast ductile iron
- Output rod: Hardened and ground steel
- Mass/weight: 106 kg (234 lbs)

Mounting

- Attitude: Vertical or horizontal with pilot valve above servo
- Mounting bolts: 0.625 diameter (4)

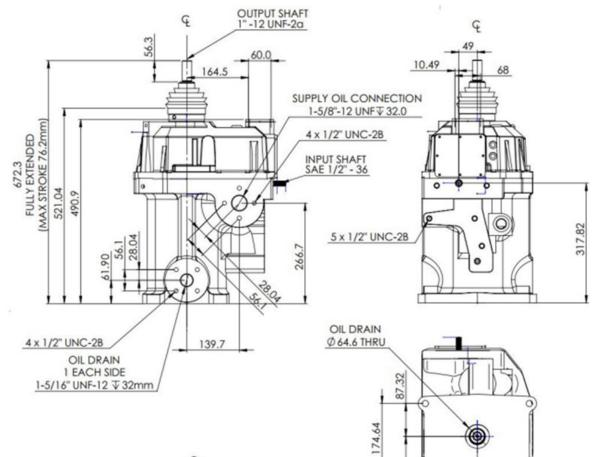
Hydraulic supply

- Type: Petroleum based oils
- Source: Prime mover lubricating system or external supply
- Operating supply pressure: 345 to 3450 kPa (50 to 500 psi)
- Flow rate: 760 L/min (200 gpm) during speed transients (requires accumulator 7.6 L/min.); less than 11.4 L/min (3 gpm) at 3450 kPa (500 psi) steady state
- Supply filters: 40 microns
- Viscosity: Up to 20,000 SSU, but the normal performance is based on 50 to 2000 SSU
- Operating temperature: -30 to +120 °C

Hydraulic fittings

- Supply inlet: 1.625 12 UN 2B thread, 0.906 deep
- Drain: Internal drain through case bottom. Optional 1.3121 – 12 UN 2B thread, each side of case are both normally plugged
- Starting oil inlet: 0.562 18 UNF 2B thread. Inlet is normally plugged






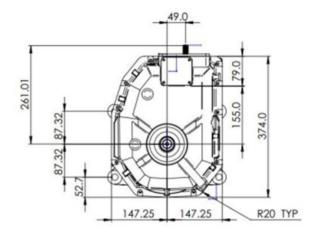
87.32

6 THUR

138.13

276.25





Heinzmann Australia Pty Ltd | 10 Virginia Street | Geebung QLD 4034 | Australia | Phone +61 7 3868 3333 info.au@heinzmann.com | www.heinzmann.com.au